Mereway Kitchens[®]



CREATING INSPIRATIONAL KITCHENS SINCE 1986

Over the last 30 years we have built an enviable reputation for not only creating beautiful, hand crafted kitchens here in the UK but by offering the kind of customer service that others can only aspire to.

The collection you are looking at here is...

TOWN & Country

...other collections include:

English 🐲 Revival

Cucina Colone

All our kitchens are constructed using traditional materials and methods with an obsessive attention to detail. We are confident that you will not find comparable kitchen's built quite like this.

That's because our way, we believe, is the best way and that way is the Mereway.









Mereway Kitchens[®]

Choose your kitchen style



Contemporary Shaker

A modern take on a traditional kitchen that features the latest stylings for a simple and understated yet refined feel.



Shaker

A sophisticated style of kitchens, which combines simplicity and functionality for a truly timeless look.



Traditional Shaker

A range of traditional shaker kitchens which feature ornate detailing for a classic and elegant style.

A kitchen full of options

Whether you live in the town or in the country, you want your kitchen to be a place where it's a pleasure to cook and entertain in.

With Town & Country you will find three kitchen shaker styles, Contemporary Shaker, Shaker and Traditional Shaker.








Charnwood

Door Finish: DENIM BLUE & DUSK BLUE. Handles: ANTIQUE COPPER BAR HANDLES.









Feature towel rail



Feature open display base with a choice of storage inserts





Charnwood

Door Finish: DIAMOND GREY.

Handles: SLENDER IRON BRIDGE HANDLE.









Glazed larder unit



Open storage shelving unit





Newbury

Door Finish: IVORY & CASHMERE.

Handles: IRON 'D' HANDLE & KNOB.









Giazed Wall u



Drawerline feature wicker basket units






Door Finish: CAFFE LATTE & MULBERRY.

Handles: ANGLED FLAT BAR HANDLE.











Ely door detail

Bookcase unit





Ely

Door Finish: CADET GREY.

Handles: ANGLED FLAT BAR HANDLE.





Glazed dresser with drawers



External curved door

Virginia

Door Finish: IVORY.

Handles: PEWTER BRIDGE DOOR/

PEWTER BRIDGE SHELL HANDLE.





Virginia

Door Finish: LIGHT GREY.

Handles: STAINLESS STEEL RAIL HANDLE.

 \sim 27









Open display base with pull out baskets



iirrorea back pane



Feature base end shelf





Door Finish: CALICO & PUMICE.

Handles: SATIN BRUSHED NICKEL HANDLE & KNOB.





Gainsborough

Door Finish:CHALK WHITE & ANTHRACITE GREY.Handles:SATIN BRUSHED NICKEL HANDLE & KNOB.





Glazed wall units



Feature base end shelf unit

Drawerline base units





Bridgwater

Door Finish: PROSECCO & DARK SAGE.

Handles: STAINLESS STEEL SLENDER BRIDGE HANDLE









Open display base unit with wooden storage boxes



Breakfast bar worktop Tall cantilever carousel corner unit





Lincoln

Door Finish: NATURAL OAK & DARK FERN.
Handles: CAST IRON BRIDGE HANDLE.

41









Curved end unit



iviantie sneif





Lincoln

Door Finish: NATURAL OAK & CALICO.

Handles: CAST IRON SQUARE 'D' HANDLE.





Redmond

Door Finish: LIGHT OAK.

Handles: BRUSHED NICKEL BAR HANDLE.



Canterbury

Door Finish: DUST GREY.

Handles: CHROME CUP HANDLE & CHROME KNOB.





Glazed wall units



Feature mantle with hidden storage





Feature open wall unit





Lincoln

Door Finish: NATURAL OAK & IVORY.
Handles: LARGE OAK KNOB.

Pull-Out Larder. Easy access to both sides

Swivel Larder Unit. Swings 90 Lett of



Pull-Out Larder

This is the ideal storage solution for any modern fitted kitchen. All your groceries are easily seen and can be accessed from both sides. Height adjustable drawers glide effortlessly out of a secure unit simply by pulling gently. Saving time and effort this larder avoids the problem of groceries being lost and forgotten at the back of a cupboard.





Swivel Larder Unit

90° left or right giving even better access.

- Gentle pull-out and swing operation which is easy to use
 High quality mechanism chrome baskets
 Stores weights up to 70kg



storage

Larder and Base Unit Solutions



Storage Larder



Full Height Storage Larder



Storage Larder Unit

The Storage Larder Unit provides lots of space for bulk shopping.

- Volumous storage in 5 separate drawers
- Available in various sizes





Pull-Out Base Units

With the right fitting, narrow gaps can provide a surprising amount of storage space and functionality, so why not put that unused space to practical use.

Features and benefits

- Full extension runners
- · A range of accessories available
- · High quality chrome finishes
- 150 wide solutions
- Available in tea towel or storage basket versions



Tea Towel Pull-Out

Storage Corner Solutions

Make the best out of storage space that sometimes goes unused.



Cantilever Carousel

The Ultimate Corner makes the most out of wasted storage space from the back of cupboards. The shelves are adjustable and swing out individually and completely so accessing any stored item couldn't be simpler.



Vertical Swing Up Wall Unit

Ideal for higher wall units. Vertical Swing Up systems give easy access and utilise all of the cabinet space.

Features and benefits

- Good access.
- Easy to lift.
- Smooth mechanism with rest position



Swing up Solutions

Make the best use of wall covered space and accessibility by incorporating a Bi-Fold Lift Solution.

Carousel Corner

The Carousel Corner is innovative and engineered so you have total control over the rotating movement. The doors fold away gently which make kitchen living very practical.

The Magic Corner fits two complete pull-outs into one corner





Vertical Bi-Fold Wall Unit fitted with the Servo Drive System

Vertical Bi-Fold Wall Unit

The ultimate in ease of use. This can be hand-operated or can be fitted with the Servo Drive System which opens the Bi-Fold Door at the touch of a button.

Features and benefits

- · One-touch open and close operation.
- Variable stop ensures lift system remains in the desired position.





Magic Corner

- Maximum load capacity 32kg
- The frame height allows for taller items in the top basket or installation below a drawer line

 Magic corner consists of 1 frame set and 1 basket set

Upgrade your drawer system



The grey or white Antaro drawer box is supplied as standard across our collection. The smooth sided drawer adds to a contemporary design. Integrated soft close ensures silent and effortless closing with just a light touch.



This drawer box is linear and sleek in design, which provides a slim appearance in a contemporary grey finish. Integrated soft close ensures silent and effortless closing with just a light touch.

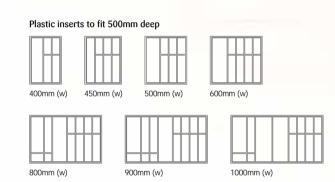


This wooden drawer box is the ultimate drawer box which gives a quality feel which complements the contemporary outer. Integrated soft close ensures silent and effortless closing with just a light touch.

Plastic cutlery inserts

Available in single drawer in 450 and 500mm depths, and with widths of 400/450/500~&~600mm or a double drawer of 800/900~&~1000mm wide with the option of a Beech knife block insert.


Plastic inserts to fit 450mm deep 400mm (w) 450mm (w) 500mm (w) 600mm (w)





Standard white drawer with plastic cutlery insert





This table shows what cutlery insert is compatible with your chosen drawer system.

DRAWER SYSTEM

Standard - Grey

Standard - White

Upgrade - Wooden
Upgrade - Legrabox

PLASTIC

•

•

X

ANTHRACITE

X

Κ Κ Κ


• • ×

WOODEN

Upgrade your pan drawer system



The grey or white Antaro drawer box is supplied as standard across our collection. The pan drawers square gallery design adds to a contemporary style. Integrated soft close ensures silent and effortless closing with just a light touch.



This drawer box is linear and sleek in design, which provides a slim appearance in a contemporary grey finish. Integrated soft close ensures silent and effortless closing with just a light touch.



This wooden drawer box is the ultimate drawer box which gives a quality feel which complements the contemporary outer. Integrated soft close ensures silent and effortless closing with just a light touch.

Choose from a selection of pan drawer options.



Standard white pan drawer with pan drawer management



Standard white pan drawer with pin board plate holders



Standard white pan drawer with recycling bin packs



Standard Pan Drawer with adjustable plate holders



Standard pan drawer with drawer management system

Also choose from a range of specialist drawer options



Sink drawer unit

Sink drawer pull out unit creates space out of previously unused area

Features and benefi

- Removable storage trays
 Clever u-shaped design doesn't interfere with plumbing or waste disposal units
- disposal unitsSoft close drawer mechanisn



Pull-out waste bin

The pull-out waste bin makes separating your recycled waste ea and more fun.

Features and bene

Soft close drawer mechanism

This table shows which specialist option is compatible with your chosen drawer system.

| DRAWER SYSTEM | SINK DRAWER | PULL-OUT WASTE BIN |
|--------------------|----------------|-----------------------|
| Standard - Grey | • | • |
| Standard - White | • | • |
| Upgrade - Wooden | X | • |
| Upgrade - Legrabox | • | • |

Lighting Solutions Planning lighting into your kitchen creates mood and solves practical lighting solutions.

Live life the Mereway

Under Cabinet Lighting

Prismatic LED Downlight

- High quality slimline silver flat pad
- Cool white or warm white light
- Fully diffused for even light distribution in attractive slimline case

HD LED Surface Light

- High quality stainless steel
- Cool white or warm white light
- Can be operated by remote control
- Can be surface mounted or recessed

Quadra Plus LED Light

- High quality aluminium Can be fitted to under cabinet and also over cabinet
- Cool white or warm white light
- Each bar has an integrated on/off touch switch. The touch switch illuminates blue when the lights are
- The lens on this light, create an even spread of light
- Long lamp life and low energy consumption

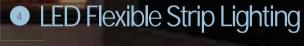
Plinth Lighting

Round Plinth Lights

- 4 x LED clear lights
- Cool white or warm white light
- Create a stunning spot light
- effect around your plinth
- Can be operated by remote control · Long lamp life

Square Plinth Lights

- Cool white or warm white light
- Create a stunning effect around your plinth with square plinth lights
- Can be operated by remote control
- Long lamp life



- Can be used almost anywhere around the kitchen
- Cool white or warm white light
- Long lamp life and low energy consumption

Down Lighting Solutions

- High quality stainless steelCool white light

Drawer Lighting

· Built in sensor, the light will come on once

the drawer is opened and switch off as

soon as the drawer is closed.

Long lamp life and energy efficient

HD LED

Drawer Lighting

· Illuminates Pan Drawer

Cool white light

- Cool white light
- Other Lighting Solutions

Power and USB Pod

- High quality aluminium or stainless steel
- Perfect solution for island units2 USB ports available for mobile phone

Specially designed chrome handle

- & IPod charging
- makes it simple to pull the fitting out. Visible plugs and unsightly cables will
- no longer be seen, the USB Pod can be retracted fully whilst products are still plugged in.






Select your door finish



25 paint finishes of varying depths and tones created by skilled colourists for use in both traditional and contemporary kitchens.

Available when you choose one of these doors:







Ready to Paint

For those looking for a more unique finish, our timber grain Ash doors come 'Ready to Paint' creating the perfect blank canvas and giving you the freedom to paint your kitchen any colour you choose.

Available in Charnwood, Virginia, Lincoln, Gainsborough, Ely and Bridgwater.

turn over for Colour *ties...

Coloursties




From a collection of 25 carefully chosen colours you can create beautiful harmonious colour palettes.

On the opposite page we have shown just four possible palettes each created using just four colours and a suggested complementary colour.

Many more are possible. The choice is yours.

Here are the 5 colours that complete the collection that are not shown opposite









Worktop Solutions

Our UrbanTop range will create a truly continental look and feel with matching cabinets and panels to give a coordinated look in your kitchen.

—UrbanTop 38mm laminate worktops are an alternative to natural or solid surface worktops, practical and authentic these worktops are available in a variety of colours and finishes to suit every taste, please turn to page 86 to view all our finishes.

Matching Cabinets

A selection of our worktop finishes are available in cabinets allowing you to create a seamless coordinated look.

2 Butchers Block Edging

Butchers block adds the perfect finish to woodgrain worktops that creates an authentic impression of a solid piece of timber.

These panels are used to create a 'goal post' effect by encasing the units to provide a truly contemporary kitchen.

3 End Panels 6 Wall Panelling

A contemporary alternative to tiling, a feature wall can be designed to create a seamless look - which is easier to maintain with minimal hassle and up keep required.

5 Upstands

4 Framing

End panels can be used to encase units, this creates a uniformed and contemporary style for any modern kitchen.

7 Cut & edged panels

Panels can be cut and edged to create breakfast bars and provide a practical element to a kitchen.

the perfect combination of colour and material in your kitchen.

Choose your worktop finish

UrbanTop laminate worktops provide the essential combination of functional performance and creative flexibility to ensure your kitchen will look it's best.

Laminate worktops





A fantastic alternative to natural worktops and solid surface, great looking and a hard wearing option that won't let your kitchen design down in any way. They are stain, heat and impact resistant and available in a variety of colours and finishes to suit every taste.

Worktop Specifications

| Thickness | 38mm | |
|-----------------------------|--|--|
| Number of finishes | 15 | |
| Widths | 1,500 to 3,000mm | |
| Standard Depths | 640, 940 & 1,200mm | |
| Edging thickness | 1.5mm Edged all round | |
| Worktop Edging | Matching Worktop Finish in Linear or Plain | |
| End Finishing for Woodgrain | Butchers Block End Grain | |
| Cut & Edged | Up to 3,000 x 1,200mm | |

Butchers Block



To create an authentic 'real wood' look UrbanTop have developed an 'End Grain' effect edging we call Butchers Block that is applied to the worktops at both ends giving the impression of real timber.

Durability

The laminate surfaces are designed to withstand the stresses & strains of daily life, due to their high resistance against scratches and impact. Compared to real timber, our worktops are less prone to fading and changes after being exposed to direct sunlight. They are incredibly easy to look after, and unlike solid wood or stone surfaces, require minimal maintenance or repair.

Stain Resistance

To remove those hard stains such as red wine and coffee, simply use a damp cloth & mild surface cleaner to easily remove in minutes.

Impact Resistance

Every now and then, items stored away in cupboards can fall onto the surfaces. Our high density worktops are designed to withstand the impact of such items.

Heat Resistance

UrbanTop worktops have been rigorously tested against surface temperatures of up to 180 degrees and are designed to cope with the daily demands of a busy kitchen. We do however recommend the use of heat deflector plates above all built under ovens and dishwashers to protect the underside of the worktop surface.

Lightfastness

Unlike real timber, our laminate worktops are significantly less prone to fading and changes in colour caused from exposure to sun light.







MerewayKitchens
We're so confident that you won't be disappointed with the quality of our worktops that they come with a 5 year guarantee!

Handle choices

72

Choose one or more handle designs from our collection to complete your perfect hand finished kitchen.





Town & Country Cabinet



With extensive experience in both development and design, we are proud to offer one of the most highly specified cabinets available. All our kitchens are made to fulfil your individual order, and are manufactured to the very highest of standards.

Our quality drawer boxes are fully extendable allowing cushions both doors and drawers protecting fingers, cabinets

Choose from handles, plinths, feature leg systems and end panels to complete the look.





Benefits:

- 1. Rigid glue and dowel construction in 19mm high density material

- 5. Concealed adjustable fixing brackets to attach unit securely to wall
- 6. 47mm working void for easy access to electrical and plumbing services
- 7. Drawer boxes with full extension and
- 8. 110° Blum® Integrated Soft Close Clip-on Hinges for easy installation and adjustment
- 9. Adjustable shelves 1 in Drawline, 2 in
- **10.** Adjustable high quality legs to compensate for uneven floors
- 11. Robust thermoplast in ABS edging on all cabinet edges.

Mereway Cabinet The Ultimate Test!

We have created a film of a tank crushing one of our kitchens to show you how strong they really are.



To view the film please visit www.mereway.co.uk







Live life the Mereway

it's all about...









To request one of these brochures please ask your retailer or visit www.mereway.co.uk

Mereway Kitchens[®]

Please note: Due to photographic & printing processes some colours may not be a true representation of the product. Please see sample for actual colour.

We reserve the right to make changes to design and specifications without prior notice. The images may show optional accessories which do not form part of the standard specification. Colour reproduction: We take great care in the photography of products illustrated, however due to variables in the photographic and printing processes, colours may vary from actual product.

All copyright is reserved. Any person or company reproducing the same in part or whole, without permission will be liable to prosecution.



Mereway Kitchens®

Live life the Mereway

www.mereway.co.uk

Acknowledgements: ©Hi Macs surfaces, ©Karndean flooring, ©Britannia Appliances, ©Best Cooker Hoods, ©Blanco Sinks and Taps, ©Caple, ©Blum, ©Dixon Turner Wall Coverings, ©KitchenAid Appliances and ©Siemens Appliances

Please note: Due to photographic & printing processes some colours may not be a true representation of the product. Please see sample for actual colou

We reserve the right to make changes to design and specifications without prior notice. The photographs may show optional accessories which do not form part of the standard specification Colour reproduction: We take great care in the photography of products illustrated, however due to variables in the photographic and printing processes, colours may vary from actual product. All convided is reserved. Any person or company reproducting the same in part or whole, without permission will be liable to prosecution.

